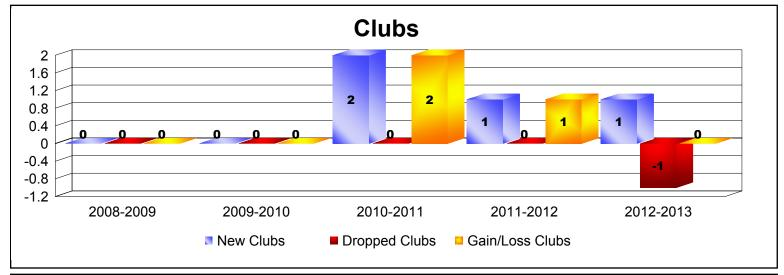
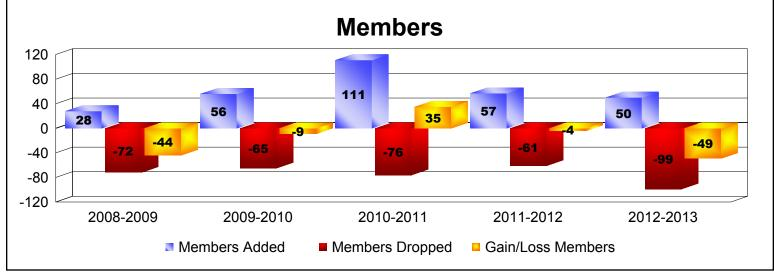
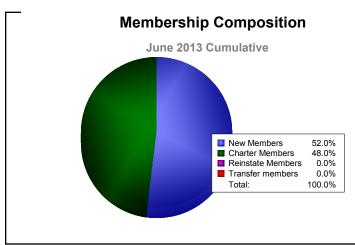
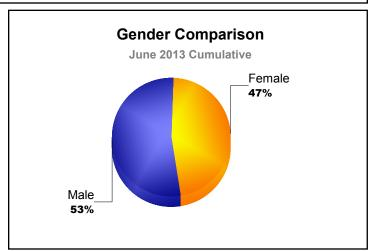
District 123 As of June 2013 Cumulative

Year	New Clubs	Dropped Clubs	Gain/ Loss Clubs	New Members	Charter Members	Reinstate Members	Transfer Members	Total Member Added	Total Members Dropped	Gain/ Loss Members
2008-2009	0	0	0	25	0	0	3	28	-72	-44
2009-2010	0	0	0	38	0	12	6	56	-65	-9
2010-2011	2	0	2	26	45	40	0	111	-76	35
2011-2012	1	0	1	29	20	8	0	57	-61	-4
2012-2013	1	-1	0	26	24	0	0	50	-99	-49
Average	1	0	1	29	18	12	2	60	-75	-14









MBR0065 Page 1 of 1 9/12/2013 11:17:37AM